

## **NNAMDI AZIKIWE UNIVERSITY, AWKA**

#### **ANAMBRA STATE, NIGERIA**

www.unizik.edu.ng

#### OFFICE OF THE REGISTRAR AND SECRETARY TO THE SENATE

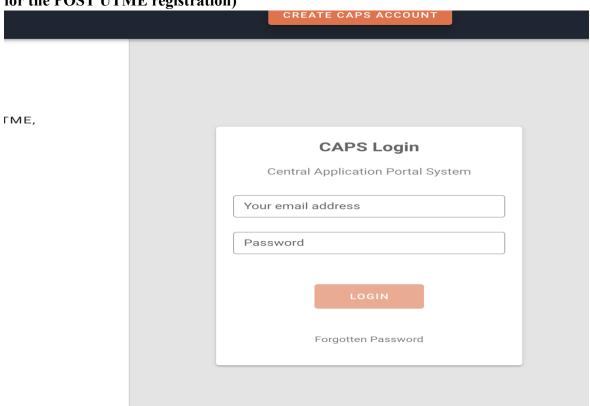
#### **NOTICE TO 2021/2022 ADMITTED STUDENTS**

This is to inform candidates who have printed their JAMB Admission letters on JAMB CAPS to follow the following under listed instructions in order to process the acceptance of admission on UNIZIK CAPS.

#### **Instructions**

Admitted students should visit the site where they purchased the POST UTME form (https://apply.unizik.edu.ng) and follow the steps below:

1. Login using UNIZIK CAPS account Details (i.e., the email address and password used for the POST UTME registration)



#### 2. Click on Admission



# Admission

# \_\_\_ Logout

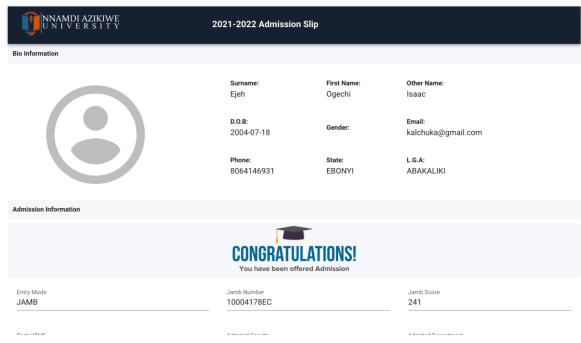
#### 3. Click on 2021-2022 Admission Status

### Undergraduate Regular Admission Status

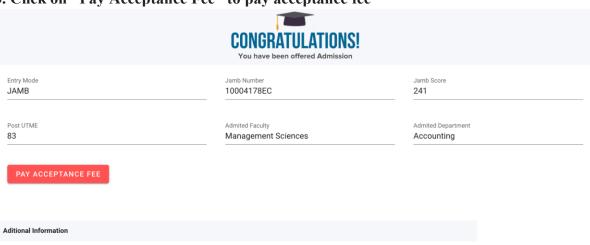


Click here to check your 2021-2022 admission status

4. If admitted, print the admission slip which contains the admission information and processes to be followed.



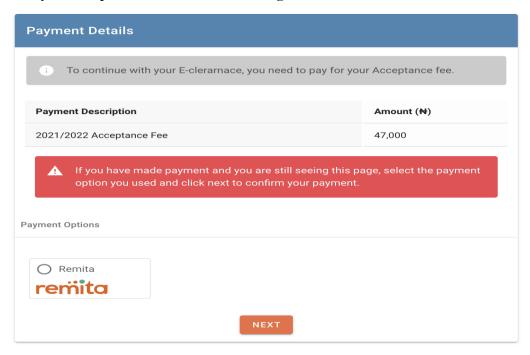
5. Click on "Pay Acceptance Fee" to pay acceptance fee



To continue with the admission process,

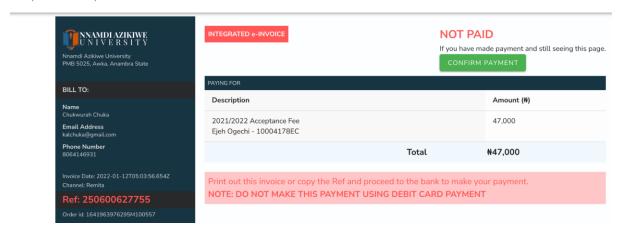
- 1. Acceptance Fees
- $\hbox{-}\ Visit\ https://apply.unizik.edu.ng\ log\ into\ your\ account,\ click\ on\ eclearance\ to\ generate\ acceptance\ fee\ RRR$
- Use the RRR generated to make payment for Admission Acceptance fee in any bank of your choice.
- Acceptance Fee Amount is N47.000

6. Choose Payment Option and click on next to generate invoice



7. Print or copy the RRR number and proceed to the bank for payment.

Acceptance Fee Payment Invoice



8. Within 12 hours after payment of the acceptance fee, the admitted student should click the e-clearance menu and follow the instructions.

Signed
Dr Chinenye Gloria Okeke
Deputy Registrar (Admissions)
For: Registrar